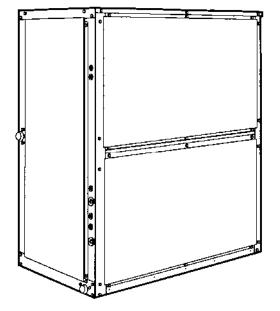


**40RUA – 50Hz** 18.3 TO 59.2 kW DIRECT EXPANSION PACKAGED AIR-HANDLING UNITS

Carrier Corporation • Syracuse, N.Y. 13221 SUBJECT TO CHANGE WITHOUT NOTICE UNIT SHIPPING POINT: Monterrey, MX MFG. POINT: Monterrey, MX

TYPE OF SALE: 13SS (40RUA 07-16 SIZES) 13SB (40RUA 25 SIZE) F.O.B. SHIPPING POINT FREIGHT AS PER D.O.M.



40RUA 18.3 TO 29.1 kW CHASSIS SHOWN

#### 40RUA DIRECT EXPANSION PACKAGED AIR-HANDLING UNITS

#### STANDARD FEATURES

- 1. PURON (R-410A) HFC Refrigerant
- 2. Cleanable insulation treated with an anti-microbial agent.
- 3. Two sloped condensate pans on each unit for horizontal or vertical applications.
- 4. 2 inch filters.
- 5. Powerful belt-driven forward curved fans.
- 6. Factory-installed fan motor and contactor.
- Refrigerant metering devices (TXV's) -- factory installed.
- 8. Easy maintenance -- removal of a single panel allows access to virtually all components.
- Single refrigerant circuit on 07 and 08 models, dual refrigerant circuit on 12-25 models. Dual circuit models can be field modified for use on single circuit condensing units.
- 10. Single blower on 07 to 12 sizes; dual blower on 14 to 25 sizes.
- 11. 24-volt terminal block for control wiring connection.

#### 40RUA DIRECT EXPANSION PACKAGED AIR-HANDLING UNITS

The 40RUA units are completely packaged direct expansion air-handling units offering the ultimate in installation ease and flexibility. Combined with Carrier 38AUZ/D Series condensing units these packaged air handling units offer system capacities from 18.3 to 59.2 kW. These units may be installed in either the vertical or horizontal configuration with no modifications. Powerful fan systems allow easy adaptation to existing ductwork. Heating capability is provided by electric heaters, hot water coils or steam coils.



### Certified to ISO 9001:2000

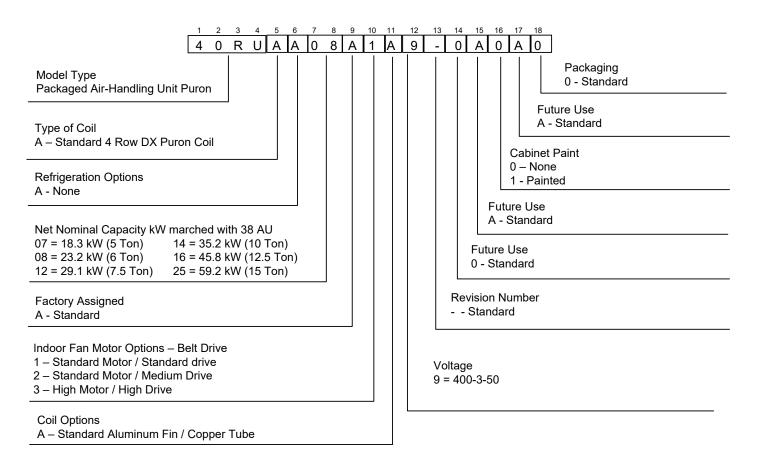




**40RUA – 50Hz** 18.3 TO 59.2 kW DIRECT EXPANSION PACKAGED AIR-HANDLING UNITS

Carrier Corporation • Syracuse, N.Y. 13221 SUBJECT TO CHANGE WITHOUT NOTICE SHIPPING POINT: Monterrey, MX MFG. POINT: Monterrey, MX F.O.B. SHIPPING POINT FREIGHT AS PER D.O.M.

### **40RUA MODEL NUMBER NOMENCLATURE**



**40RUA – 50Hz** 18.3 TO 59.2 kW DIRECT EXPANSION PACKAGED AIR-HANDLING UNITS

F.O.B. SHIPPING POINT

FREIGHT AS PER D.O.M.



Domestic Commercial Products

Carrier Corporation • Syracuse, N.Y. 13221 SUBJECT TO CHANGE WITHOUT NOTICE

40RUA PACKAGED AIR-HANDLING UNITS WITH FACTORY-INSTALLED TXV'S

| BASE UNIT<br>MODEL NUMBER | VOLTAGE<br>DESCRIPTION | APPROX. SHIPPING<br>WT. (kg) | APPROX. SHIPPING<br>WT. (lbs) |
|---------------------------|------------------------|------------------------------|-------------------------------|
| 40RUAA07A1A9              | 400-3-50               | 181                          | 399                           |
| 40RUAA08A1A9              | 400-3-50               | 183                          | 404                           |
| 40RUAA12A1A9              | 400-3-50               | 193                          | 425                           |
| 40RUAA14A1A9              | 400-3-50               | 315                          | 695                           |
| 40RUAA16A1A9              | 400-3-50               | 323                          | 713                           |
| 40RUAA25A1A9              | 400-3-50               | 331                          | 730                           |

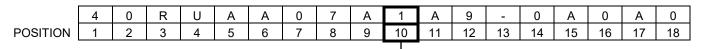


### **40RUA – 50Hz** 18.3 TO 59.2 kW DIRECT EXPANSION PACKAGED AIR-HANDLING UNITS

Carrier Corporation • Syracuse, N.Y. 13221 SUBJECT TO CHANGE WITHOUT NOTICE F.O.B. SHIPPING POINT FREIGHT AS PER D.O.M.

### FACTORY-INSTALLED OPTION CODES

### **POSITION 10 – FAN MOTOR OPTIONS**



### **POSITION 10**

#### **MOTOR OPTIONS**

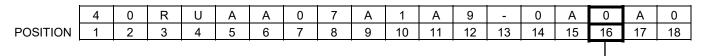
40RUA

| POSITION<br>10 | MOTOR DESCRIPTION                  | VOLTAGE  |
|----------------|------------------------------------|----------|
| 1              | Standard Motor /<br>Standard Drive | 400-3-50 |
| 2              | Standard Motor / Medium<br>Drive   | 400-3-50 |
| 2              | Alt. Motor / Medium Drive          | 400-3-50 |
| 3              | High Motor / High Drive            | 400-3-50 |

### NC – No Charge

- - No Offering

### **POSITION 16 – PAINTED CABINET OPTIONS**



**POSITION 16** 

# PAINTED CABINET OPTIONS 40RUA

| POSITION 16 | PAINT<br>DESCRIPTION |  |
|-------------|----------------------|--|
| 0           | None                 |  |
| 1           | Painted              |  |



**40RUA – 50Hz** 18.3 TO 59.2 kW DIRECT EXPANSION PACKAGED AIR-HANDLING UNITS

Carrier Corporation • Syracuse, N.Y. 13221 SUBJECT TO CHANGE WITHOUT NOTICE F.O.B. SHIPPING POINT FREIGHT AS PER D.O.M.

### FIELD-INSTALLED ACCESSORIES

### **40RUA ACCESSORY ELECTRIC HEATERS\***

| ORDERING<br>NUMBER    | DESCRIPTION                       | NOMINAL<br>CAPACITY<br>(kW) | USED WITH SIZES |  |
|-----------------------|-----------------------------------|-----------------------------|-----------------|--|
| (400 V 3 PHASE 50 Hz) |                                   |                             |                 |  |
| CAELHEAT002A00        | 3.5 kW, 400-3-50 Electric Heater  | 3.5                         | 07, 08, 12      |  |
| CAELHEAT005A00        | 7.0 kW, 400-3-50 Electric Heater  | 7.0                         | 07, 08, 12      |  |
| CAELHEAT008A00        | 10.5 kW, 400-3-50 Electric Heater | 10.5                        | 07, 08, 12      |  |
| CAELHEAT011A00        | 17.5 kW, 400-3-50 Electric Heater | 17.5                        | 07, 08, 12      |  |
| CAELHEAT014A00        | 25.0 kW, 400-3-50 Electric Heater | 25.0                        | 08, 12          |  |
| CAELHEAT017A00        | 7.0 kW, 400-3-50 Electric Heater  | 7.0                         | 14, 16, 25      |  |
| CAELHEAT020A00        | 15.0 kW, 400-3-50 Electric Heater | 15.0                        | 14, 16, 25      |  |
| CAELHEAT023A00        | 21.0 kW, 400-3-50 Electric Heater | 21.0                        | 14, 16, 25      |  |
| CAELHEAT026A00        | 35.0 kW, 400-3-50 Electric Heater | 35.0                        | 16, 25          |  |

\*Electric heaters tested at a maximum E.S.P. of 1.9".

NOTE: App. shipping weight for CAELHEAT002A00 – 014A00 is 25 kg. (55 lbs) ea.

App. shipping weight for CAELHEAT017A00 – 026A00 is 27 kg. (60 lbs) ea.



## Domestic Commercial Products

### **40RUA – 50Hz** 18.3 TO 59.2 kW DIRECT EXPANSION PACKAGED AIR-HANDLING UNITS

Carrier Corporation • Syracuse, N.Y. 13221 SUBJECT TO CHANGE WITHOUT NOTICE F.O.B. SHIPPING POINT FREIGHT AS PER D.O.M.

### FIELD-INSTALLED ACCESSORIES (cont)

### 40RUA (07-12) ACCESSORIES

| ORDERING<br>MODEL NUMBER | DESCRIPTION                          | APPROX.<br>SHIPPING<br>WT. kg. (lbs) |
|--------------------------|--------------------------------------|--------------------------------------|
| CAECOMZR001A00           | Economizer - Enthalpy Controlled     | 84 (185)                             |
| CAHWCOIL001A00           | Hot Water Coil (2 row)               | 88 (195)                             |
| CAPLENUM001A00 †         | Discharge Plenum                     | 61 (134)                             |
| CAPLENUM004A00 †         | Discharge Plenum - Painted           | 61 (134)                             |
| CARAGRIL001A00           | Return Air Grille                    | 12 (27)                              |
| CARAGRIL004A00           | Return Air Grille - Painted          | 61 (134)                             |
| CASTCOIL001A00           | Steam Coil (1 row)                   | 98 (215)                             |
| CASUBASE001A00           | Floor Mount Base (Subbase)           | 6 (14)                               |
| CASUBASE003A00           | Floor Mount Base (Subbase) - Painted | 6 (14)                               |
| CAOVRFLW001A00           | Condensate Overflow Switch Assembly  | N/A                                  |
| CASUSPEN001A00           | Overhead Suspension Brackets         | 1 (1.5)                              |

**†** Discharge plenums are shipped knocked down and require field assembly. Cannot be used with electric heat or horizontal application.

| ORDERING<br>MODEL NUMBER | DESCRIPTION                          | APPROX.<br>SHIPPING<br>WT. kg. (lbs) |
|--------------------------|--------------------------------------|--------------------------------------|
| CAECOMZR002A00           | Economizer - Enthalpy Controlled     | 154 (340)                            |
| CAHWCOIL002A00           | Hot Water Coil (2 row)               | 129 (285)                            |
| CAPLENUM002A00 +         | Discharge Plenum                     | 113 (250)                            |
| CAPLENUM005A00 †         | Discharge Plenum - Painted           | 113 (250)                            |
| CARAGRIL002A00           | Return Air Grille                    | 23 (51)                              |
| CARAGRIL005A00           | Return Air Grille - Painted          | 23 (51)                              |
| CASTCOIL002A00           | Steam Coil (1 row)                   | 154 (340)                            |
| CASUBASE001A00           | Floor Mount Base (Subbase)           | 6 (14)                               |
| CASUBASE003A00           | Floor Mount Base (Subbase) - Painted | 6 (14)                               |
| CAOVRFLW001A00           | Condensate Overflow Switch Assembly  | N/A                                  |
| CASUSPEN001A00           | Overhead Suspension Brackets         | 1 (1.5)                              |

#### 40RUA (14-25) ACCESSORIES

**†** Discharge plenums are shipped knocked down and require field assembly. Cannot be used with electric heat, or horizontal applications.

NOTE: Accessories are unpainted unless noted otherwise in the description.



40RUA – 50Hz 18.3 TO 59.2 kW DIRECT EXPANSION PACKAGED AIR-HANDLING UNITS F.O.B. SHIPPING POINT

FREIGHT AS PER D.O.M.

Carrier Corporation • Syracuse, N.Y. 13221 SUBJECT TO CHANGE WITHOUT NOTICE

### FIELD-INSTALLED ACCESSORIES (cont)

### **MISCELLANEOUS CONTROLS**

| ORDERING<br>NUMBER | DESCRIPTION   | UNIT<br>SIZE |
|--------------------|---|--------------|
| 33CSAS01           | Gen III Airflow Sensor Switch (0.5-7.7) for 33CS controls | All          |

### **CO<sub>2</sub> SENSOR ACCESSORIES**

| ORDERING<br>NUMBER | DESCRIPTION  | UNIT<br>SIZE |
|--------------------|--|--------------|
| 33ZCSENCO2         | CO2 Room Sensor - Wall Mount (33ZCASPCO2 required<br>for duct mount) | All          |
| 33ZCASPCO2         | Aspirator Box (use with 33ZCSENCO2 for duct mounting)                | All          |

**NOTE:** CO<sub>2</sub> sensors can be connected to the PremierLink® Control or can be connected to the economizer with the addition of field supplied Honeywell D.C. adaptor. (Honeywell part no. Q769C1007.)



### **40RUA – 50Hz** 18.3 TO 59.2 kW DIRECT EXPANSION PACKAGED AIR-HANDLING UNITS

F.O.B. SHIPPING POINT

FREIGHT AS PER D.O.M.

Carrier Corporation • Syracuse, N.Y. 13221 SUBJECT TO CHANGE WITHOUT NOTICE

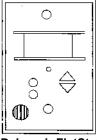
FIELD-INSTALLED ACCESSORIES (cont)

### COMMERCIAL NON-COMMUNICATING THERMOSTATS



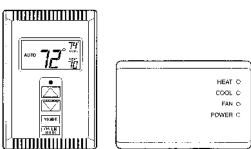


Debonair2



Corporate Stat

Debonair FlatStat



**Debonair Wireless Thermostat** 

### FEATURE HIGHLIGHTS:

- 1-For-All design 4/5 wire heat pump, G/E, electric heat, hydronics
- Security keypad lockout and configurable access levels
- Large, easy-to-read Thermoglow display, easy to program
- 4 hour setback override, adjustable increments
- Autochangeover, 2 & 3 stage heat/2 stage cool
- Debonair2 and Flat thermostats include ExactFit tamper-proof locking cover, with regular and tamper-proof screws
- No mercury, no batteries (except wireless)
- Bright-white color and handsome designs
- Temperature calibration, adjustable timeguards, deadband and temperature difference
- Programmable stats meet California Commercial Title 24
- Auxiliary relay signal to economizer
- External input to interface w/other building systems
- Heat/Cool Lockout
- Remote sensing
- Sensor average up to 16 remote room sensors
- Wireless and light-activated control
- Softstart up to 99 units
- 99 consecutive days Holiday schedule



**40RUA – 50Hz** 18.3 TO 59.2 kW DIRECT EXPANSION PACKAGED AIR-HANDLING UNITS

Carrier Corporation • Syracuse, N.Y. 13221 SUBJECT TO CHANGE WITHOUT NOTICE F.O.B. SHIPPING POINT FREIGHT AS PER D.O.M.

### FIELD-INSTALLED ACCESSORIES (cont)

### THERMOSTATS

| PART<br>NUMBER | STYLE     | DESCRIPTION  | SENSORS                  |
|----------------|-----------|--|--------------------------|
| 33CSSN2-WC     | Debonair2 | Debonair Std. Non-Prog., 2 stg. ht/cl, G/E & HP (w/ExactFit Locking Cover).  | None                     |
| 33CSSP2-WC     | Debonair2 | Debonair Std. Prog., 2 stg ht/cl, G/E & HP (w/ExactFit Locking Cover).   | None                     |
| 33CS400-01     | Slimline  | Debonair 400 - Non-Programmable, 2-stage Heat/Cool, HP or G/E,<br>Manual Changeover, 3 configurable outputs, remote contact input,<br>Remote Sensor Capable.   | Remote,<br>Duct, Outdoor |
| 33CS420-01     | Slimline  | Debonair 420 - 7-Day Programmable/Non-Prog. 3-stage Heat/2-stage<br>Cool, HP or G/E, Manual/Auto-Changeover, Low/Hi outdoor Temp.  | Outdoor                  |
| 33CS450-01     | Slimline  | Debonair 450 - Premier 7-Day Programmable/Non-Prog., 3-stage<br>Heat/2-stage Cool, HP or G/E, Remote Contact Input, Remote<br>Sensor Capability, Pre-Occupancy Purge, Soft Start, Manual/Auto-<br>Changeover, Economizer Output Signal, Reheat Capable, Low/Hi<br>Outdoor Temp, Light Activated. | Remote,<br>Duct, Outdoor |
| 33CS220-FS     | Flat      | Debonair 7-Day Programmable, 2 stg ht/cl, HP, G/E, Auto-<br>Changeover w/ExactFit locking cover - fits standard 2x4 Junction<br>Box.   | None                     |
| 33CS250-FS     | Flat      | Debonair 7-Day Programmable, 2 stg ht/cl, G/E, HP, Auto-<br>Changeover, w/ExactFit Locking Cover - fits standard 2x4 Junction<br>Box - remote Sensor Capable, Pre-occ. Purge and Soft Start.   | Remote, Duct             |
| 33CS250-RC     | Wireless  | Debonair 250 Wireless Thermostat, 7-Day Programmable, 2-stage<br>Heat/Cool, HP or G/E, Pre-Occupancy Purge and Auto-Changeover.  | None                     |
| 33CS250-RE     | Wireless  | Debonair 250 Wireless Receiver - Must be used with Part No. 33CS250-RC.  | None                     |



**40RUA – 50Hz** 18.3 TO 59.2 kW DIRECT EXPANSION PACKAGED AIR-HANDLING UNITS

Carrier Corporation • Syracuse, N.Y. 13221 SUBJECT TO CHANGE WITHOUT NOTICE F.O.B. SHIPPING POINT FREIGHT AS PER D.O.M.

### FIELD-INSTALLED ACCESSORIES (cont)

#### THERMOSTAT ACCESSORIES

| ORDERING<br>NUMBER | DESCRIPTION   | FITS MODEL  |
|--------------------|---|---|
| 33CSSEN-WB         | Remote Room Sensor with Push Button Override, Used on 33CS450-01 and 33CS400-01   | 33CS400-01, 33CS450-01,<br>33CS250-FS             |
| 33CSSEN-01         | Remote Room Sensor without override. Outside Air<br>Temperature Sensor for the 33CS400-01 & 33CS450-01.   | 33CS400-01, 33CS450-01,<br>33CS250-FS             |
| 33CSSEN-DS         | Duct Temperature Sensor   | 33CS400-01, 33CS450-01,<br>33CS250-FS             |
| 33CSRFS-1RC        | Wireless Remote Room Sensor Transmitter - Can use<br>up to 8 in any combination - provides Sensor Averaging<br>capability; use with 33CSRFS-1RE | 33CS400-01, 33CS450-01,<br>33CS250-FS             |
| 33CSRFS-1RE        | Wireless Remote Room Sensor Receiver; use with<br>33CSRFS-1RC   | 33CS400-01, 33CS450-01,<br>33CS250-FS             |
| 33CSACC-BP         | Decorator Backplates for Debonair (package of 2 - 2 sizes)  | 33CS400-01, 33CS420-01,<br>33CS450-01             |
| 33CSDOR-SS         | FlatStat stainless steel door/cover for schools   | 33CS220-FS, 33CS250-FS                            |
| 33CSDOR-FS         | Replacement Doors   | 33CS220-FS, 33CS250-FS                            |
| 33CSDOR-D2         | Replacement Doors   | 33CSSN2/SP2-WC                                    |
| ZONECC0RRS01       | Remote Room Sensor  | 33CS2PP2S-01, 22CS2PPRH-<br>01                    |
| TSTATXXSEN01-B     | Outdoor Temperature Sensor  | 33CS2PP2S-01, 22CS2PPRH-<br>01                    |
| 33CSACC-AW         | Add a Wire  | Any 24 VAC stat with more than 2 wires            |
| 33CSACC-AZ         | Add a SubZone   | Any 24 VAC thermostat, and<br>Comfort Zone Damper |
| 33CSACC-DR         | Replacement Doors   | 33C400-01, 33CS420-01,<br>33CS450-01              |